

Quick Guide: My Funding Conditions

This information product enables you to explore data, from 2017, for certain Youth Guarantee (YG) and Student Achievement Component (SAC) levels 1 and 2 funding conditions. You can see data on your delivery volume and non-compliance. This information product enables you to monitor your non-compliance at the year level and National Student Number (NSN).

Examples of what you can discover

- Compliance with funding conditions over time by source of funding.
- Delivery volume reported through the Single Data Return (SDR) compared to delivery volume committed to in the mix of provision.
- Ability to drill down to NSN level to identify the source of the non-compliance.
- Funding conditions by year for reference.

Things to note

- Data in this information product will update when an SDR submission is received.
- Tabulated data will present with the highest non-compliance first.
- For some sheets, non-compliance is measured using:
- data available to you Tertiary Education Organisation (the TEO), shown graphically with a blue bar in the graph, and blue text in the table, and
- data not available to you (the TEO), shown graphically with a red dot in the graph and the last columns in the table.
- Data available to you is SDR information submitted by you, and information on the learner's New Zealand Qualifications Authority (NZQA) 'Record of Achievement' (RoA). If you have questions about accessing data on learner RoAs, contact NZQA's Qualifications Data and Data Analysis team on 0800 697 296.
- Data not available to you is SDR information submitted by other TEOs.
- For the monitoring of these funding conditions, your non-compliance is measured using data reported by you in your SDR and data available from the learners RoA.
- For other sheets, blue text in the table shows you the key non-compliance measure.
- Funding conditions can change over time. Refer to the funding conditions by fund and year sheet, or to our website for the actual funding conditions.

My Funding Conditions sheets

See the next page for details on what each sheet offers:

- A summary sheet with data for some of the funding conditions for SAC level 1 and 2 and YG.
- Data tables with all information about how the measures were constructed.
- A detail sheet for each funding condition showing comparative views over time as well as a table with NSN level data.
- YG level 3 over delivery and reporting year.
- YG, SAC level 1 and 2 data and funding conditions by fund and year.

Data Definitions

Take a look at the data definitions sheet in the app for more information on the following fields:


- Funding conditions
- Age
- Funding source
- Learners
- NSN

- Prior achievement
- Programme
- Qualification enrolment
- Qualification New Zealand Qualifications Framework (NZQF) level
- Reporting year
- Volume of commitment and delivery of Equivalent Full-Time Students (EFTS)
- Value of delivery (dollars and EFTS)



We ensure New Zealand's future success.

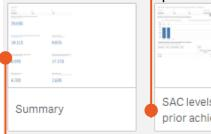




Quick Guide: My Funding Conditions

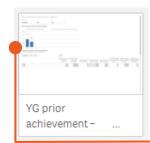
Information provided by each sheet

Provides a view of how many enrolments in qualifications funded from SAC levels 1 and 2 for learners who have already achieved a qualification at level 2 or higher on the NZQF.





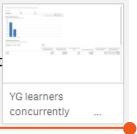
Provides a view of how many learners enrolled in level 1 and 2 programmes funded from YG that already hold a qualification at that level or higher.



Provides a view of YG provision for learners who already hold a qualification at level 3 or above.

Provides a dashboard view of funding condition non-compliance and delivery volume data.

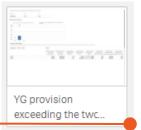
> Provides a view of YG provision for learners who are at some point concurrently enrolled at secondary school.

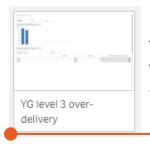


Provides a view of YG learners' age at enrolment, including learners who were outside the age range for YG learners' age at YG eligibility.

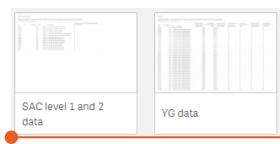


Provides a view of YG provision where the learner received more than two EFTS worth of provision, or where the programme enrolment took the learner over the two EFTS limit.






Provides a view of level 3 YG delivery breaching the volume of level 3 delivery agreed to with the TEO.



Provides individual NSN data and corresponding YG and SAC levels 1 and 2 funding condition compliance/noncompliance information.



Provides individual NSN data and corresponding YG and SAC levels 1 and 2 funding condition compliance/noncompliance information.

For support contact our Sector Helpdesk: phone 0800 601 301 or email: sectorhelpdesk@tec.govt.nz



We ensure New Zealand's future success.